



NATIONAL AGENCIES

FDUCATION fields

Servicio Español para la Internacionalización de la Educación (SEPIE) Calle del General Oráa, 55 28006, Madrid

YOUTH field

AGENCIA NACIONAL ESPAÑOLA DE LA JUVENTUD (INJUVE) (Spanish National Agency for Youth) C/ José Ortega y Gasset, 71 28006, Madrid

www.erasmusplus.gob.es

Erasmus+ statistics 2014

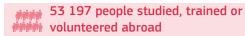
2014 was the first year of Erasmus+, a programme that brings together several EU funding schemes for education and training, youth and sport. This seven-year programme has a total budget of € 14.7 billion. National agencies are responsible for managing most parts of the programme in each country.

Grants for studying, training or volunteering abroad

These grants help people enhance their skills, employability and intercultural awareness. They also encourage young people to participate in democratic life. Compared to previous years, Erasmus+ provides stronger support for learners from disadvantaged backgrounds or with fewer opportunities.



€ 96.28 million



	GRANT (EURO)	PARTICIPANTS	PROJECTS
School education (staff)	3 660 836	1 552	208
Vocational education and training (staff and students)	22 133 208	4 972	238
Higher education (staff and students)	61 031 723	36 375	740
Adult education (staff)	574 690	274	25
Youth (exchanges, youth workers and volunteering)	8 874 802	10 024	475

Cooperation projects

By working together, schools, universities, youth organisations, public authorities and enterprises can learn from each other and strengthen the education and youth systems in all EU countries. The cooperation projects will foster modernisation and EU-wide cooperation. This will stimulate innovation, creativity and improve job prospects.



175 strategic partnerships



942 organisations



ૄૄ € 25.74 million

	GRANT (EURO)	ORGANISATIONS	PROJECTS
School education	10 493 629	422	91
Vocational Education and Training	6 948 909	210	33
Higher Education	3 003 238	95	13
Adult Education	3 712 101	132	21
Youth	1 585 079	83	17

Other Erasmus+ activities

In addition, Erasmus+ provides support for joint master degrees. These are offered by a partnership of institutions, chosen because of the high academic standard of their integrated programme. Students study in at least two countries.

Erasmus+ supports cooperation that strengthens education systems in developing countries (capacity building projects), as well as cooperation between higher education institutions and businesses (knowledge alliances) and between vocational education and training institutions and businesses (sector skills alliances).

Erasmus+ also supports policy reforms in the fields of education, training, youth and sport. Besides, it fosters grassroots sport and studies on European integration.

SOURCE AND REFERENCE Version 1.0 - 26 January 2016 Source: EC Erasmus+ annual report 2014

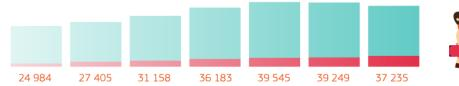


Erasmus higher education statistics 2013-2014

Erasmus+ enables students to study or train in a company abroad, as well as providing higher education staff with a chance to train or teach abroad. The figures given below refer to "Erasmus exchanges" during the last year of the previous programme (Lifelong learning).

Outgoing students

2007/08 2008/09 2009/10 2010/11 2011/12 2012/13 2013/14




Traineeships

Studies

Total outgoing students

Incoming students

2007/08 2008/09 2009/10 2010/11 2011/12 2012/13 2013/14



Traineeships

Studies

Total incoming students

Staff

	2007/08	2013/14
Outgoing	3 004	5 727
Incoming	2 982	5 701



Student mobility

Top 5 sending institutions

- 1. UNIVERSIDAD DE GRANADA
- 2. UNIVERSIDAD COMPLUTENSE DE MADRID
- 3. UNIVERSITAT DE VALENCIA (ESTUDI GENERAL) UVEG
- 4. UNIVERSITAT POLITÈCNICA DE CATALUÑA
- 5. UNIVERSITAT POLITÈCNICA DE VALENCIA

Top 5 receiving countries

UNIVERSIDAD DE SEVILLA

Top 5 receiving institutions

UNIVERSIDAD COMPLUTENSE DE MADRID

UNIVERSITAT POLITÈCNICA DE VALENCIA

UNIVERSITAT DE VALENCIA (ESTUDI GENERAL) UVEG

UNIVERSIDAD DE GRANADA

- 1. Italy
- 2. Germany
- France
- 4. United Kingdom
- 5. Poland

Top 5 sending countries

- 1. Italy
- 2. Germany
- 3. France
- 4. United Kingdom
- 5. Poland

© Photo: shutterstock — Data source: EC Erasmus Statistics 2013-14